

Lesson 22

Letters in Pair




Instructions for the teacher:

- Show the pictures to introduce the words and emphasize on the clusters of letters that represent a single sound each 'sh', 'ch', 'th' and 'ng'.
- Ask the children to come up with words that begin or end with these sounds.
- Let the children do oral drill several times in small groups and then individually.



Splash



Whoosh

Colour 'sh'

S h



Look and Say



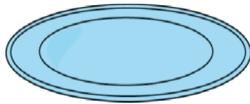
shoes




ship



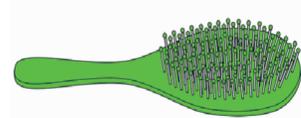
shirt



dish



fish



brush

Look and Read

shop

shed

cash

push

ship

shirt

sheep

wash

shell

shut

brush

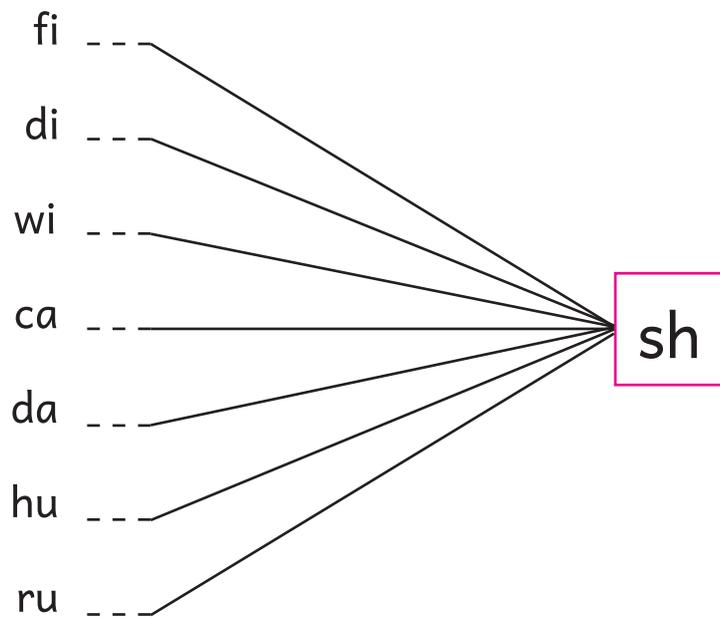
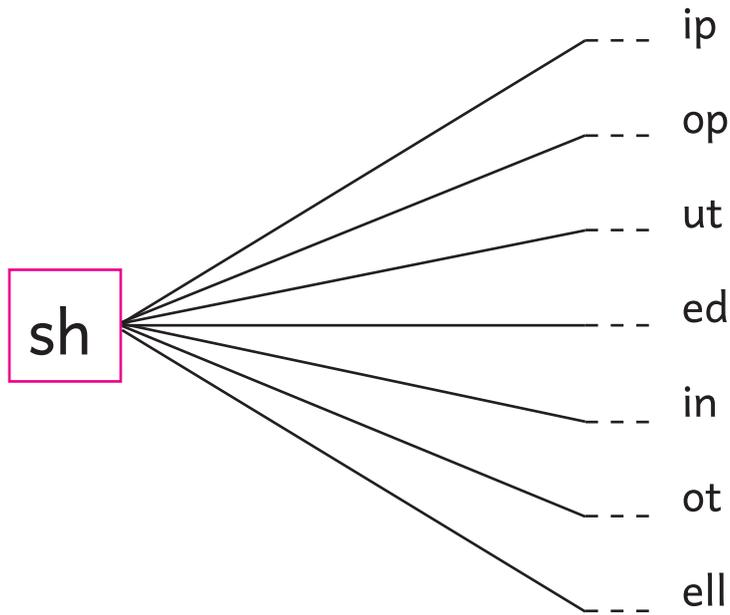
rush




Exercise

1. Write and Say

Add 'sh' to complete the words and then read them aloud.



Colour 'ch'



Look and Say

chair

chess

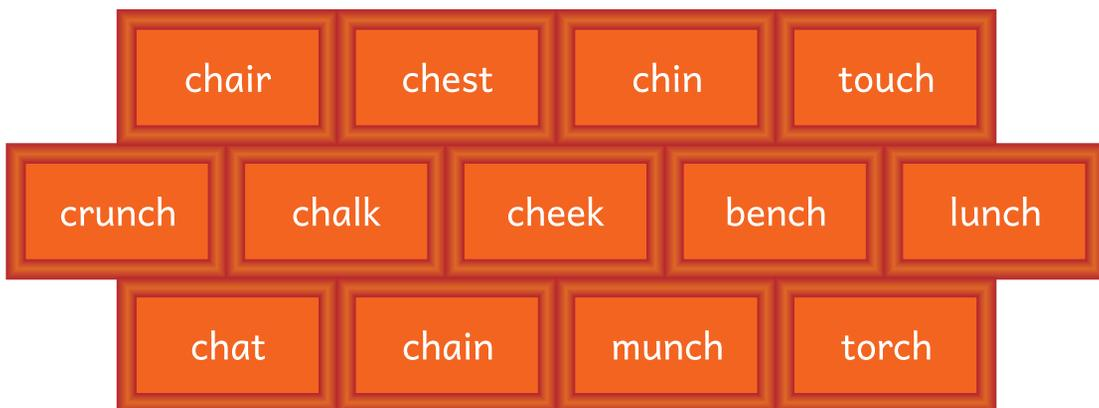
chilli

bench

watch

torch

Look and Read



1. Add 'ch' and read the word aloud

ch

bran
lun
bun
whi
pea
mu

eek
eat
isel
ill
ief
at

ch

Colour 'th'



Thumbs up



Look and Say



thumb



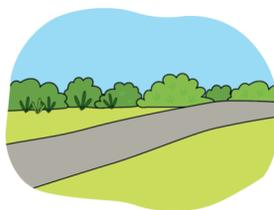
mouth



tooth




thread



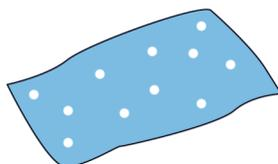
path



teeth



thorn



cloth



three

Look and Read

thunder

mouth

path

broth

bath

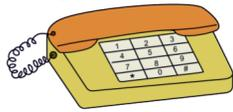
thick

math

thin



Colour 'ng'



tring tring



Look and Say

